

## TLC



The TLC range of capacitors are similar in design to the TPM range but are housed in a more robust container. They are manufactured using a mixed dielectric material that consists of polyester/polypropylene film and capacitor tissue. They are impregnated and filled with a mineral oil. The container is a Synthetic Resin Bonded Paper (SRBP) tube sealed at both ends with resin assuring a hermetic seal. The capacitors may be used in air, oil or SF6. They are terminated with M6 studs x 15mm long or tinned copper wire.

**Note:** The impregnant used is a non-toxic highly purified and inhibited mineral oil.

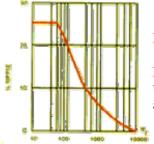
**Applications:** The TLC range of capacitors are specifically designed for high voltage filters and can be successfully used in the following applications. High Voltage Smoothing; Induction Heating; RF Transmitter Power Supplies; X-Ray Power Supplies.

**Capacitance Range:**  $0.001\mu$ F -  $2\mu$ F. The tolerance is +/-10%. Other tolerances are available on request. Nominal values measured at 1kHz.

**Temperature Range:** -40°C to 85°C. Derating is required for higher operating temperatures.

**Temperature Coefficient:** Capacitance will increase by 2% per 100°C temperature rise.

Voltage Range: 1kV - 100kVDC




## Fig 1.


**Ripple:** The sum of the peak ripple voltage and the DC voltage should not exceed the rated voltage. Refer to graph fig 1 for permissible peak-to-peak ripple voltage as a percentage of rated voltage for various frequencies.

**Test Voltage: V Test** For DC rating <20kV: For DC rating >20kV:

V Test = 2.0 x Rated Voltage for 1 minute. V Test = 1.5 x Rated Voltage for 1 minute.



**Weight:** The approximate weight in grams of capacitors in the TLC range can be estimated by multiplying the volume of the capacitor container by  $1.2 \times 10^{-3}$ 



# Custom designed capacitors are available to meet your specific application. Please complete and return our :-

### **CAPACITOR APPLICATION QUESTIONNAIRE.**

### Examples From Product List - Details of other values on request.

Part No.	Сар µF	KiloVolts	L	D
TLC100-104	0.1	10	115	65
TLC100-254	0.25	10	140	75
TLC100-504	0.5	10	205	95

TLC200-503	0.05	20	180	65
TLC200-104	0.1	20	230	65
TLC200-254	0.25	20	280	75
TLC200-504	0.5	20	360	95
TLC300-253	0.025	30	245	65
TLC300-503	0.05	30	320	65
TLC300-104	0.1	30	395	65
TLC300-254	0.25	30	510	75
TLC400-253	0.025	40	305	65
TLC400-503X	0.05	40	410	65
TLC400-104	0.1	40	345	95
TLC400-124	0.12	40	440	95
TLC500-103	0.01	50	270	65
TLC500-253	0.025	50	335	65
TLC500-503	0.05	50	430	75
TLC500-104	0.1	50	430	95
TLC600-502	0.005	60	310	65
TLC600-103	0.01	60	310	75
TLC600-253	0.025	60	390	75
TLC600-503	0.05	60	500	75
TLC600-104	0.1	60	615	95
TLC800-502	0.005	80	400	65
TLC800-103	0.01	80	400	75
TLC800-253	0.025	80	500	95
TLC800-503	0.05	80	650	95
TLC1000-502	0.005	100	485	65
TLC1000-103	0.01	100	485	75
TLC1000-253	0.025	100	690	95
TLC1000-502	0.005	120	425	75

DIMENSIONS IN MILLIMETRES +/- 1mm